Template periodic disclosure for the financial products referred to in Article 8, paragraphs 1, 2 and 2a, of Regulation (EU) 2019/2088 and Article 6, first paragraph, of Regulation (EU) 2020/852

Sustainable
investment means
an investment in an
economic activity
that contributes to
an environmental or
social objective,
provided that the
investment does not
significantly harm
any environmental or
social objective and
that the investee
companies follow

good governance practices.

The EU Taxonomy is a classification system laid down in Regulation (EU) 2020/852 establishing a list of environmentally sustainable economic activities. That Regulation does not lay down a list of socially sustainable economic activities. Sustainable investments with an environmental objective might be aligned with the Taxonomy or not.

Product name: C WORLDWIDE GLOBAL EQUITIES ETHICAL **Legal entity identifier:** 967600QIGO353E50TF04

Reference period: 01/01/2024 to 31/12/2024

Environmental and/or social characteristics

Did this financial product have a sustainable investment objective?				
● ■ Yes	● ○ ▼ No			
It made sustainable investments with an environmental objective:%	It promoted Environmental/Social (E/S) characteristics and while it did not have as its objective a sustainable investment, it had a proportion of% of sustainable investments			
in economic activities that qualify as environmentally sustainable under the EU Taxonomy	with an environmental objective in economic activities that qualify as environmentally sustainable under the EU Taxonomy			
in economic activities that do not qualify as environmentally sustainable under the EU Taxonomy	with an environmental objective in economic activities that do not qualify as environmentally sustainable under the EU Taxonomy			
	with a social objective			
It made sustainable investments with a social objective:%	It promoted E/S characteristics, but did not make any sustainable investments			



Sustainability indicators measure how the sustainable objectives of this financial product are attained.

To what extent were the environmental and/or social characteristics by this financial product met?

The Strategy promoted environmental and social characteristics by considering Principal Adverse Impacts (PAI) on sustainability factors (**Principal Adverse Impacts**). The Principal Adverse Impacts Indicators are specified in the Principal Adverse Impacts Statement of the Investment Manager (**the Principal Adverse Impact Statement**). This analysis has been conducted prior to every new investment made.

The Strategy promoted social characteristics by avoiding investments in investee companies involved in controversial weapons (**Controversial weapons exclusion**). This has been screened for on a monthly basis.

The Strategy promoted environmental and social characteristics by avoiding investments in companies exceeding a certain level of involvement in military contracting, small arms, adult entertainment, alcoholic beverages, gambling, tobacco products, oil & gas, thermal coal, oil sands and shale energy (**Sector exclusions**). This

has been screened for on a monthly basis.

There was no reference benchmark designated for the purpose of attaining the environmental or social characteristics promoted by the Strategy (**Reference benchmark**).

How did the sustainability indicators perform?

Principal Adverse Impacts: Please see the table in the "How did this financial product consider principal adverse impacts on sustainability factors?" section below.

Controversial weapons exclusion: Before an investment was made in an investee company and regularly during the holding period the Strategy has conducted screening of the activities of each investee company to avoid investments in companies involved in controversial weapons. No investee companies involved in controversial weapons were identified via the regular screenings during the holding period.

Sector exclusions: Before an investment was made in an investee company and regularly during the holding period the Strategy has conducted screening of the activities of each investee company to avoid investments in companies exceeding a certain level of involvement in specific activities. No investee companies exceeding such level of involvement in specific activities were identified via the regular screenings during the holding period.

	Controversial weapons exclusion				
Activities	Description of Activities	Level of Involvement	Companies Exceeding Level of Involvement 2024	Companies Exceeding Level of Involvement 2023	Companies Exceeding Level of Involvement 2022
Controversial	Companies involved in the core weapon system of controversial weapons, or components or services of the core weapon system that are considered tailormade and essential for the lethal use of the weapon.	0%	0	0	0
Weapons	Companies providing components or services for the core weapon system of controversial weapons, which are either not considered tailor-made or not essential to the lethal use of the weapon.	0%	0	0	0

Sector exclusions					
Activities	Description of Activities	Level of Involvement	Companies Exceeding Level of Involvement 2024	Companies Exceeding Level of Involvement 2023	Companies Exceeding Level of Involvement 2022
Military Contracting	Companies manufacturing military weapon systems or integral, tailor-made components of these weapons.	5%	0	0	0
	Company providing tailor-made products or services that support military weapons.	5%	0	0	0
	Companies involved in the manufacturing, distribution, sale or retail sale of assault weapons.	0%	0	0	0
Small Arms	Companies involved in the manufacturing, distribution, sale or retail sale of small arms or key components to small arms.	0%	0	0	0
Adult Entertainment	Companies involved in the production or distribution of adult entertainment or owning or operating adult entertainment establishments.	5%	0	0	0
Alcoholic Beverages	Companies involved in the manufacturing, distribution or retail sale of alcoholic beverages or in supplying alcoholrelated products or services to alcoholic beverage manufacturers.	5%	0	0	0
Gambling	Companies owning or operating gambling establishments, manufacturing specialized equipment used exclusively for gambling or providing supporting products or services to gambling operations.	5%	0	0	0
Tobacco Products	Companies involved in the manufacturing, distribution or retail sale of tobacco products or in the supply of tobacco-related products or services.	5%	0	0	0
Oil & Gas	Companies involved in oil and gas exploration, production, refining, transportation, or storage.	5%	0	0	0

	Companies involved in the generation of electricity from oil or gas.	10%	0	0	0
	Companies involved in thermal coal extraction.	0%	0	0	0
Thermal Coal	Companies involved in the generation of electricity from thermal coal.	5%	0	0	0
Oil Sands	Companies involved in oil sands extraction.	0%	0	0	0
Shale Energy	Companies involved in shale energy exploration or production.	0%	0	0	0

Principal adverse impacts are the most significant negative impacts of investment decisions on sustainability factors relating to environmental, social and employee matters, respect for human rights, anticorruption and antibribery matters.

...and compared to previous periods?

The characteristics that are comparable to a previous period are principal adverse impacts, sector exclusions and controversial weapons exclusion.

Please see the table in the "How did the sustainability indicators perform?" section above for further details.

The sustainability indicators are not subject to an audit statement or other review by a third party, including for historical comparisons.

The EU Taxonomy sets out a "do not significant harm" principle by which Taxonomyaligned investments should not significantly harm EU Taxonomy objectives and is accompanied by specific Union criteria.

The "do no significant harm" principle applies only to those investments underlying the financial product that take into account the Union criteria for environmentally sustainable economic activities. The investments underlying the remaining portion of this financial product do not take into account the Union criteria for environmentally sustainable economic activities.

Any other sustainable investments must also not significantly harm any environmental or social objectives.



How did this financial product consider principal adverse impacts on sustainability factors?

Principal adverse impacts were identified, prioritised, and assessed from a materiality perspective relevant to the specific investment strategy of the Strategy. A proprietary analysis tool based on Principal Adverse Impacts Indicators was applied.

In addition, the Strategy has considered principal adverse impacts through active ownership. Where material adverse impacts have been identified in relation to an investee company, such impacts have in some cases formed the basis for an engagement with the investee company.

The principal adverse impacts of an investee company have been integrated into the investment decision-making process along with other factors such as financial and commercial factors and sustainability risks.

Adverse sustainabil	ity indicator	Metric	Impact 2024	Impact 2023
CLIMATE AND OTH	ER ENVIRONMENT-RI	ELATED INDICATORS		
Greenhouse gas emissions	1. GHG emissions	Scope 1 GHG emissions	5101.96 tonne CO2e	6181.27 tonne CO2e
		Scope 2 GHG emissions	7214.18 tonne CO2e	9217.93 tonne CO2e
		From 1 January 2024, Scope 3 GHG emissions	141127.73 tonne CO2e	387295.84 tonne CO2e
		Total GHG emissions	153462.73 tonne CO2e	394502.72 tonne CO2e
	2. Carbon footprint	Carbon footprint	334.41 tonne CO2e / EUR M invested	168.09 tonne CO2e / EUR M invested
	3. GHG intensity of investee companies	GHG intensity of investee companies	1160.55 tonne CO2e / EUR M revenue	665.75 tonne CO2e / EUR M revenue
	4. Exposure to companies active in the fossil fuel sector	Share of investments in companies active in the fossil fuel sector	6.07 %	1.68 %
	5. Share of non- renewable energy consumption and production	Share of non-renewable energy consumption and non-renewable energy production of investee companies from non-renewable energy sources compared to renewable energy sources, expressed as a percentage	Consumption: 63.47 %	Consumption: 63.94 %
	6. Energy consumption intensity per high impact	Share of investments in investee companies with sites/operations located in or near to biodiversity-	Total: 0.14 GWh / EUR M revenue	Total: 0.13 GWh / EUR M revenue
	climate sector	sensitive areas where activities of those investee companies negatively affect those	Sector C: 0.14 GWh / EUR M revenue	Sector C: 0.14 GWh / EUR M revenue
		areas	Sector G: <0.01 GWh / EUR M revenue	
Biodiversity	7. Activities negatively	Tonnes of emissions to water generated by	0 %	3.57 %

	affecting biodiversity-	investee companies per million EUR invested,		
	sensitive areas	expressed as a weighted average		
Water	8. Emissions to	Tonnes of hazardous	<0.01 tonne / EUR	<0.01 tonne / EUR
	water	waste generated by	M invested	M invested
		investee companies per million EUR invested,		
		expressed as a weighted		
		average		
Waste	9. Hazardous	Share of investments in	0.16 tonne / EUR M	0.18 tonne / EUR M
	waste ratio	investee companies that have been involved in	invested	invested
		violations of the UNGC		
		principles or OECD		
		Guidelines for		
SOCIAL AND EMPLO	YEE. RESPECT FOR H	Multinational Enterprises UMAN RIGHTS, ANTI-CORRU	IPTION AND ANTI-BRIE	BERY MATTERS
Social and	10. Violations of	Share of investments in	10.84 %	19.72 %
employee matters	UN Global	investee companies		
	Compact principles and	without policies to		
	Organisation for	monitor compliance with the UNGC principles or		
	Economic	OECD Guidelines for		
	Cooperation and	Multinational Enterprises		
	Development (OECD)	or grievance/complaints handling mechanisms to		
	Guidelines for	address violations of the		
	Multinational	UNGC principles or OECD		
	Enterprises	Guidelines for		
	11. Lack of	Multinational Enterprises Average unadjusted	0 %	0 %
	processes and	gender pay gap of	3 / 3	3 / 3
	compliance	investee companies		
	mechanisms to monitor			
	compliance with			
	UN Global			
	Compact			
	principles and OECD Guidelines			
	for Multinational			
	Enterprises		0.000/	0.00.0/
	12. Unadjusted gender pay gap	Average ratio of female to male board members	8.09 %	8.88 %
	Bender buy Bub	in investee companies		
	13. Board gender	Share of investments in	31.63 %	30.29 %
	diversity	investee companies involved in the		
		manufacture or selling of		
		controversial weapons		
	14. Exposure to	Share of investments in	0 %	0 %
	controversial weapons (anti-	investee companies involved in the		
	personnel mines,	manufacture or selling of		
	cluster	controversial weapons		
	munitions, chemical			
	weapons and			
	biological			
ADDITIONAL CLINA	weapons)	RONMENT-RELATED INDICA	TORS	
Emissions	4. Investments in	Share of investments in	45.44 %	43.78 %
	companies	investee companies		
	without carbon	without carbon emission		
	emission reduction	reduction initiatives aimed at aligning with		
	initiatives	the Paris Agreement		
		-		

ADDITIONAL INDICATORS FOR SOCIAL AND EMPLOYEE, RESPECT FOR HUMAN RIGHTS, ANTI-CORRUPTION AND				
ANTI-BRIBERY MAT	ΓERS			
Anti-corruption	15. Lack of anti-	Share of investments in	0 %	2.24 %
and anti-bribery	corruption and	entities without policies		
	anti-bribery	on anti-corruption and		
	policies	antibribery consistent		
		with the United Nations		
		Convention against		
		Corruption		



What were the top investments of this financial product?

The list includes the investments constituting the greatest proportion of investments of the financial product during the reference period which is: 01/01-2024 to 31/12-2024.

Largest investments 2024	Sector 2024	% Assets 2024	Country 2024
HDFC Bank	Financials	12.02%	India
Taiwan Semiconductor Manufacturing Corporation	Information Technology	8.76%	Taiwan
Microsoft Corp	Information Technology	5%	United States
Novo Nordisk B	Health Care	4.87%	Denmark
Visa	Financials	4.61%	United States
Thermo Fisher Scientific	Health Care	4.17%	United States
Amazon.com	Consumer Discretionary	4.06%	United States
Alphabet C	Communication Services	3.85%	United States
ASML	Information Technology	3.59%	Netherlands
Fiserv	Financials	3.1%	United States
Proctor & Gamble	Consumer Staples	3.07%	United States
Linde	Materials	3.01%	United Kingdom
Costco Wholesale	Consumer Staples	2.95%	United States
ASSA ABLOY	Industrials	2.66%	Sweden
Nestle	Consumer Staples	2.63%	Switzerland

Largest investments 2023	Sector 2023	% Assets 2023	Country 2023
HDFC Bank	Financials	7.4%	India
Novo Nordisk B	Health Care	6.2%	Denmark
TSMC	Information Technology	6.0%	Taiwan
Microsoft	Information Technology	4.6%	United States
Thermo Fisher Scientific	Health Care	4.5%	United States
Visa	Financials	4.5%	United States
ASML	Information Technology	3.4%	Netherlands
Ferguson	Industrials	3.3%	United Kingdom

Procter & Gamble	Consumer Staples	3.2%	United States
Nestle	Consumer Staples	3.2%	Switzerland
Alphabet	Communication Services	3.2%	United States
Sony	Consumer Discretionary	3.0%	Japan
Amazon.com	Consumer Discretionary	3.0%	United States
Samsung Electronics	Information Technology	2.8%	Korea, Republic of
Adobe	Information Technology	2.6%	United States

Largest investments 2022	Sector 2022	% Assets 2022	Country 2022
HDFC Bank - ADR	Financials	6.6%	India
Alphabet C	Communication Services	6.1%	United States
Thermo Fisher Scientific	Health Care	6.0%	United States
Novo Nordisk B	Health Care	5.8%	Denmark
Visa	Financials	5.0%	United States
Microsoft	Information Technology	4.9%	United States
Home Depot	Consumer Discretionary	4.5%	United States
Sony Group	Consumer Discretionary	4.5%	Japan
Nestle	Consumer Staples	4.1%	Switzerland
Procter & Gamble	Consumer Staples	4.0%	United States
Amazon.com	Consumer Discretionary	3.9%	United States
ASML	Information Technology	3.6%	Netherlands
Ferguson	Industrials	3.4%	United Kingdom
TSMC - ADR	Information Technology	3.2%	Taiwan
Ноуа	Health Care	2.8%	Japan

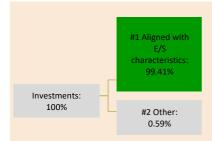
The top investments of the Strategy are calculated based on the average of the quarterly values of the Strategy.



What was the proportion of sustainability-related investments?

What was the asset allocation?

Asset allocation describes the share of investments in specific assets.



#1 Aligned with E/S characteristics includes the investments of the financial product used to attain the environmental or social characteristics promoted by the financial product.

#2 Other includes the remaining investments of the financial product which are neither aligned with the environmental or social characteristics, nor are qualified as sustainable investments.

	2024
#1 Aligned with E/S characteristics	99.41%
#2 Other	0.59%

The investments of the Strategy mainly consist of equities. All equities were used to meet the environmental or social characteristics promoted by the Strategy, in accordance with the binding elements of the investment strategy (#1).

The remaining investments of the Strategy consist of cash held as ancillary liquidity (#2).

To comply with the EU Taxonomy, the criteria for fossil gas include limitations on emissions and switching to fully renewable power or low-carbon fuels by the end of 2035. For nuclear energy, the criteria include comprehensive safety and waste management rules.

Enabling activities directly enable other activities to make a substantial contribution to an environmental objective.

Transitional activities are economic activities for which low-carbon alternatives are not yet available and that have greenhouse gas emission levels corresponding to the best performance.

In which economic sectors were the investments made?

Weight
8.79 %
7.58 %
6.15 %
5.82 %
4.86 %
4.81 %
4.48 %
4.33 %
4.28 %
4.18 %
3.82 %
3.54 %
3.48 %
3.36 %
3.00 %
2.86 %
2.85 %
2.84 %
2.69 %
2.58 %
2.53 %
2.52 %
2.49 %
2.01 %
1.76 %
1.56 %
0.84 %



To what extent were sustainable investments with an environmental objective aligned with the EU Taxonomy?

% of aligned investments	Enabling (An economic activity that enables other activities to contribute to an environmental objective)	Transition (Activities that are crucial to the economy but are not currently close to a net-zero carbon emission level)	Own Performance (An economic activity that is performed in an environmentally sustainable way)
Climate Change Mitigation	<1%	0%	0%
Climate Change Adaptation	0%	-	0%
Biodiversity & Ecosystem	-	-	0%
Pollution Prevention & Control	-	-	0%
Water & Marine Resources	<0.5%	-	0%
Circular Economy	<0.5%	-	<0.5%

Did this financial product invest in fossil gas and/or nuclear energy related activities
complying with the EU Taxonomy¹?

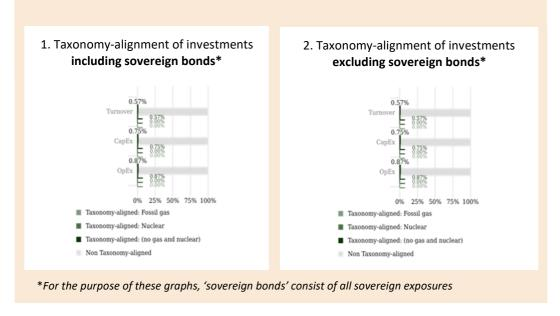
	Ye	s:	
		In fossil gas	In nuclear energy
X	No	1	

¹ Fossil gas and/or nuclear related activities will only comply with the EU Taxonomy where they contribute to limiting climate change ("climate change mitigation") and do no significant harm to any EU Taxonomy objective- see explanatory note in the left hand margin. The full criteria for fossil gas and nuclear energy economic activities that comply with the EU Taxonomy are laid down in Commission Delegated Regulation (EU) 2022/1214.

Taxonomy-aligned activities are expressed as a share of:

- turnover reflecting the share of revenue from green activities of investee companies
- capital expenditure (CapEx) showing the green investments made by investee companies, e.g. for a transition to a green economy.
- operational expenditure (OpEx) reflecting green operational activities of investee companies.

The graphs below show in green the percentage of investments that were aligned with the EU Taxonomy. As there is no appropriate methodology to determine the taxonomy-alignment of sovereign bonds*, the first graph shows the Taxonomy alignment in relation to all the investments of the financial product including sovereign bonds, while the second graph shows the Taxonomy alignment only in relation to the investments of the financial product other than sovereign bonds.



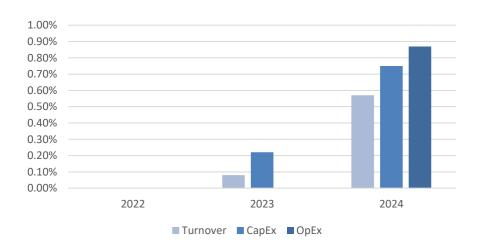
Where data is not available directly from the companies, estimated data is used from a third-party data provider.

Any compliance of the investments with the criteria under Article 3 of the EU Taxonomy has not been subject to an audit statement.

What was the share of investments made in transitional and enabling activities?

0.55% of the portfolio is aligned with the EU Taxonomy through enabling activities only.

How did the percentage of investments that were aligned with the EU Taxonomy compare with previous reference periods?





What investments were included under "other", what was their purpose and were there any minimum environmental or social safeguards?

Cash is held as ancillary liquidity. There are no minimum environmental or social safeguards. Investments under "other" are not used for hedging.



What actions have been taken to meet the environmental and/or social characteristics during the reference period?

Sector exclusions and controversial weapons

During the reference period screenings were conducted at the time of a new investment and on a regular basis during the holding period to ensure that no investee companies exceeded the level of involvement in the sectors mentioned above. Morningstar Sustainalytics is utilised to conduct these monthly screenings.

Number of investee companies sold due to sector exclusions or controversial weapons				
2024	2022			
0	0	0		

Principal Adverse Impacts

As for the PAIs all investee companies have been screened regularly — and as a minimum once a year - during the holding period via a proprietary analysis tool. Where material adverse impacts have been identified in relation to an investee company, such impacts may form the basis for an engagement with the investee company.

The Strategy has considered principal adverse impacts on sustainability factors as part of its investment decision process as specified in the PAI statement of the Investment Manager.

The PAI statement is available at https://cworldwide.com/downloads/statement-on-principal-adverse-impacts-of-investment-decisions-on-sustainability-factors/

	2024
Amount of new PAI analysis made	1
Amount of updated PAI analysis	29

Active ownership

Engagement is an integral part of the investment process. It is anchored directly with the portfolio management team responsible for the Strategy.

	2024	2023	2022
Total numbers of engagement:	30	30	29
	Climate Change	Energy Management	Climate Change
Top 3 topics within Environment	Energy Management	Climate Change	Circular Economy
	Recycling	Water Management	Water Management
	Product Quality & Safety	Selling Practices & Product Labelling	Employee Engagement, Diversity & Inclusion
Top 3 topics within Social	Data Security & Privacy	Labour Practices	Employee Health & Safety
	Selling Practices & Product Labelling	Employee Engagement, Diversity & Inclusion	Product Quality & Safety
	Strategy	Strategy	Strategy
Top 3 topics within Governance	Risk Management	ESG Integration & Reporting	Business Ethics
	Competitive Behaviour	Competitive Behaviour	ESG Integration & Reporting

All general meetings of investee companies have been monitored and voting rights were exercised.

Proxy Voting –	2024		2023		2022	
Overview						
Statistics						
Meetings Voted	94%	30	100%	30	100%	28
Proposals Voted	93%	461	100%	479	100%	432
Meetings with at	78%		40%		25%	
least one vote						
against						
management						
Proposal	61%	Board Related	54%	Board Related	52%	Director Election
Categories (Top	12%	Audit/Financial	15%	Compensation	7%	Discharge
3)	12%	Compensation	12%	Audit/Financials	6%	Routine Business